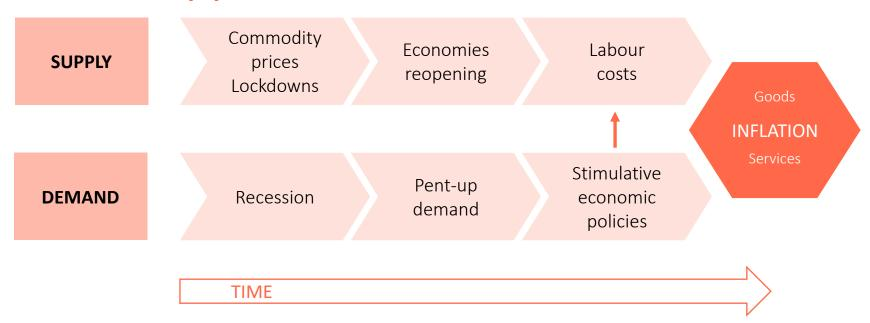
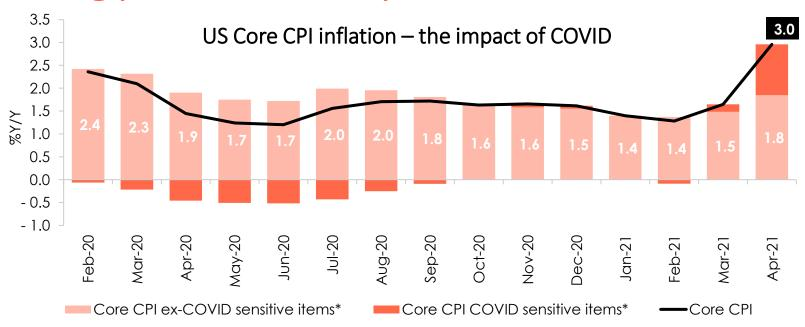
INFLATION: THE QUESTION ON EVERYONE'S LIPS

Patrick Zweifel
Chief Economist
Pictet Asset Management

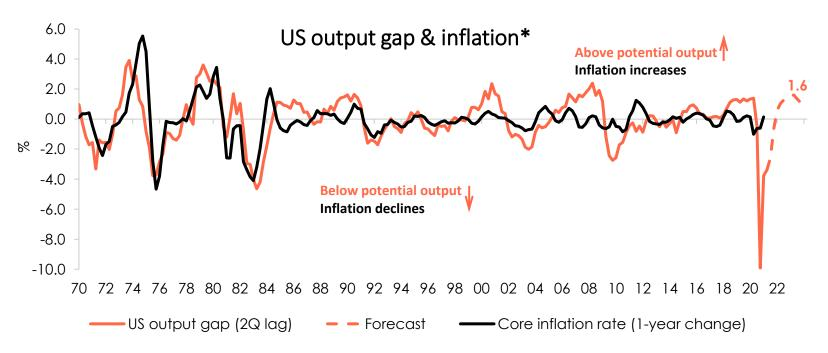
Inflationary pressures over time



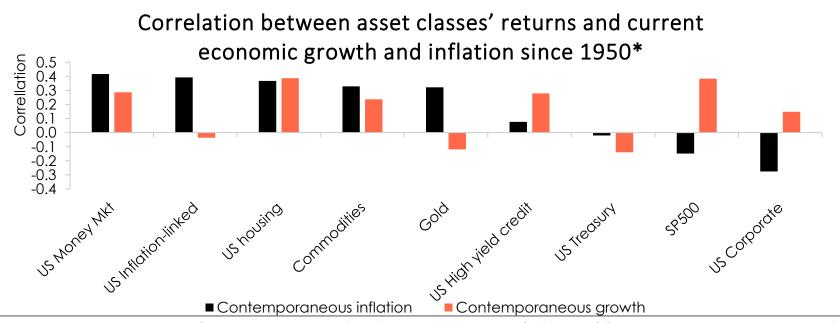
Rising pressure on US prices



US closing output gap will drive inflation higher

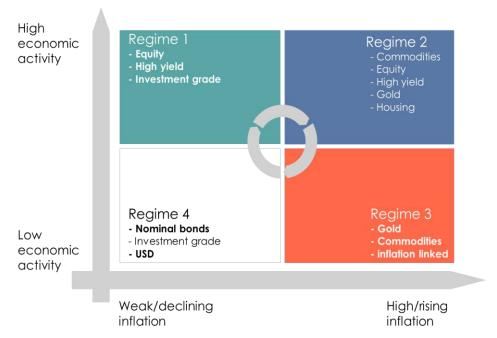


Best hedges against inflation: TIPS, housing, gold & commodities



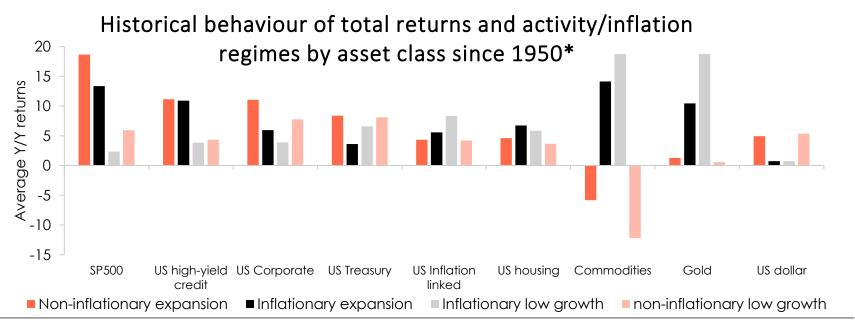
Source: Pictet Asset Management, CEIC, Refinitiv Datastream; May 2021. *Based on USD returns. Date ranges for data are as follows: US Treasury 01.01.1979 - 31.12.2020; Gold: 01.01.1969 - 31.12.2020; US inflation-linked: 01.03.1998 - 31.12.2020; US corporate: 01.01.1974 - 31.12.2020; Commodities: 01.12.1970 - 31.12.2020; US high yield: 01.09.1987 - 31.12.2020; US money market: 01.01.1996 - 31.12.2020; S&P 500: 01.01.1950 - 31.12.2020; US housing: 01.03.1971 - 31.12.2020.

Total returns* & activity/ inflation regimes in the US



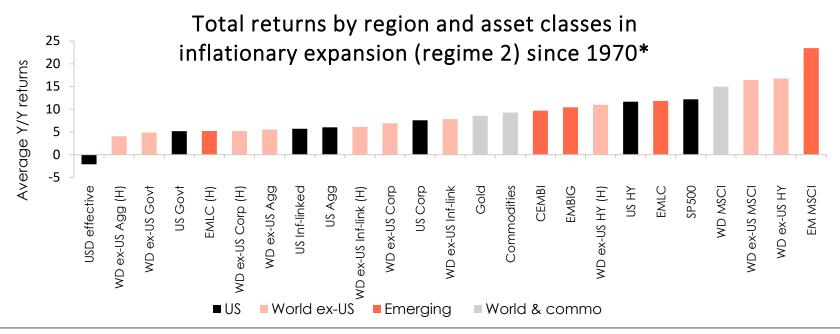
Source: Pictet Asset Management, CEIC, Refinitiv Datastream; May 2021. *Based on average annual year on year returns in USD under four US economic scenarios. Date ranges for the periods considered are as follows: US Treasury: 01.01.1979 - 31.12.2020; Gold: 01.01.1969 - 31.12.2020; US inflation-linked: 01.03.1998 - 31.12.2020; US investment grade: 01.01.1974 - 31.12.2020; Commodities: 01.12.1970 - 31.12.2020; US high yield: 01.09.1987 - 31.12.2020; US money market: 01.01.1996 - 31.12.2020; S&P 500: 01.01.1950 - 31.12.2020; US housing: 01.03.1971 - 31.12.2020.

Total returns and regimes: historical behaviour by asset class



Source: Pictet Asset Management, CEIC, Refinitiv Datastream; May 2021. *Based on USD returns. Date ranges for the periods considered are as follows: US Treasury: 01.01.1979 - 31.12.2020; Gold: 01.01.1969 - 31.12.2020; US inflation-linked: 01.03.1998 - 31.12.2020; US Corporate: 01.01.1974 - 31.12.2020; Commodities: 01.12.1970 - 31.12.2020; US high yield: 01.09.1987 - 31.12.2020; US dollar: 01.01.1976 - 31.12.2020; S&P 500: 01.01.1950 - 31.12.2020; US housing: 01.03.1971 - 31.12.2020.

EM total returns do well in inflationary expansion

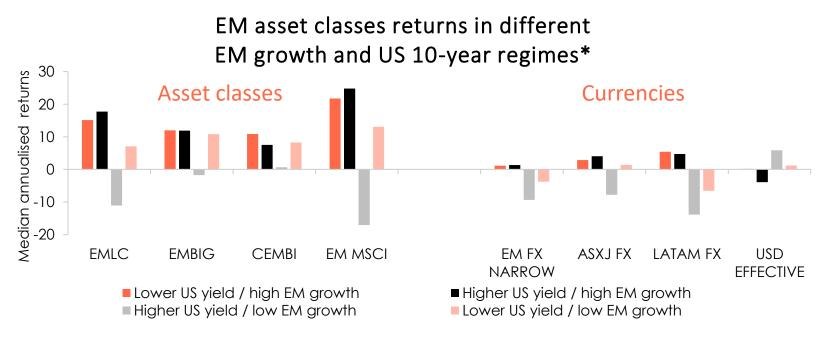


Source: Pictet Asset Management, CEIC, Refinitiv Datastream; May 2021. * Based on USD returns. To 31.12.2020; start dates for the periods considered are as follows: USD effective: 01.01.1997; WD ex-US Agg (H): 01.01.1990; WD ex-US Govt: 01.01.2000; US Govt: 01.01.1973; EMLC (H): 01.12.2002; WD ex-US Corp (H): 01.01.2001; WD ex-US Agg: 01.01.1990; US Inf-linked: 01.03.1997; US Agg: 01.01.1976; WD ex-US Inf-link (H): 01.12.1997; Gold: 01.01.1970; Commodities: 01.01.1970; CEMBI: 01.12.2001; EMBIG: 01.12.2002; WD ex-US HY (H): 01.12.2011; US HY: 01.09.1986; EMLC: 01.12.2002; SP500: 01.01.1970; WD MSCI: 01.01.1970; WD ex-US MSCI: 01.05.2004; WD ex-US HY: 01.12.2011; EM MSCI: 01.12.1987.

Can emerging markets really do well?

- EM growth underperforms DM, but strong EM growth is what matters
- EM benefits from very supportive drivers
 - Global trade
 - Commodity prices
- US rising 10-year Treasury yield:
 - Not a risk when strong EM growth
 - Strong EM growth & rising 10Y UST yield is best for EM
 - External financing needs have massively declined

EM asset returns in different EM growth and US yield regimes



Conclusion

- Inflationary pressures likely to remain over 2022-2023
 - Central Banks' reaction will be key
- Some asset classes perform well in this environment
 - E.g. equities, commodities, gold and high yield
- Emerging Markets: a strong hedge, especially under Regime 2
 - The economic environment looks set to stay very favourable for EM assets.

For more information

PICTET ASSET MANAGEMENT www.assetmanagement.pictet

This material is for distribution to professional investors only. However it is not intended for distribution to any person or entity who is a citizen or resident of any locality, state, country or other jurisdiction where such distribution, publication, or use would be contrary to law or regulation.

The information and data presented in this document are not to be considered as an offer or sollicitation to buy, sell or subscribe to any securities or financial instruments or services.

Information used in the preparation of this document is based upon sources believed to be reliable, but no representation or warranty is given as to the accuracy or completeness of those sources. Any opinion, estimate or forecast may be changed at any time without prior warning. Investors should read the prospectus or offering memorandum before investing in any Pictet managed funds. Tax treatment depends on the individual circumstances of each investor and may be subject to change in the future. Past performance is not a guide to future performance. The value of investments and the income from them can fall as well as rise and is not guaranteed. You may not get back the amount originally invested.

This document has been issued in Switzerland by Pictet Asset Management SA and in the rest of the world by Pictet Asset Management Limited, which is authorised and regulated by the Financial Conduct Authority, and may not be reproduced or distributed, either in part or in full, without their prior authorisation.

For UK investors, the Pictet and Pictet Total Return umbrellas are domiciled in Luxembourg and are recognised collective investment schemes under section 264 of the Financial Services and Markets Act 2000. Swiss Pictet funds are only registered for distribution in Switzerland under the Swiss Fund Act, they are categorised in the United Kingdom as unregulated collective investment schemes. The Pictet group manages hedge funds, funds of hedge funds and funds of private equity funds which are not registered for public distribution within the European Union and are categorised in the United Kingdom as unregulated collective investment schemes.

For Australian investors, Pictet Asset Management Limited (ARBN 121 228 957) is exempt from the requirement to hold an Australian financial services license, under the Corporations Act 2001.

Pictet Asset Management Inc. (Pictet AM Inc) is responsible for effecting solicitation in North America to promote the portfolio management services of Pictet Asset Management Limited (Pictet AM Ltd) and Pictet Asset Management SA (Pictet AM SA). In Canada Pictet AM Inc is registered as Portfolio Manager authorized to conduct marketing activities on behalf of Pictet AM Ltd and Pictet AM SA. In the USA, Pictet AM Inc. is registered as an SEC Investment Adviser and its activities are conducted in full compliance with the SEC rules applicable to the marketing of affiliate entities as prescribed in the Adviser Act of 1940 ref. 17CFR275.206(4)-3.